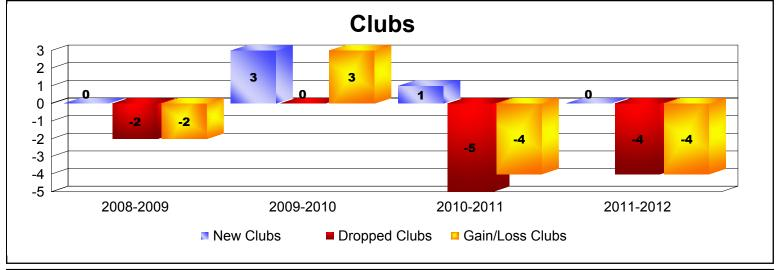
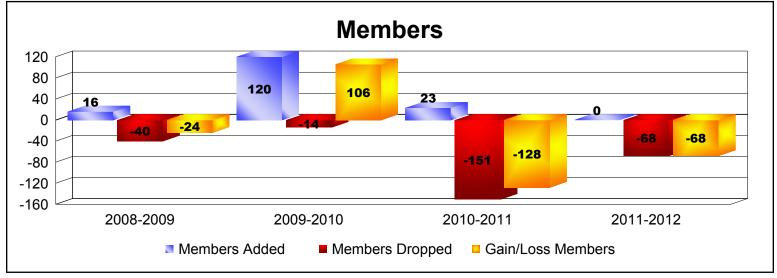
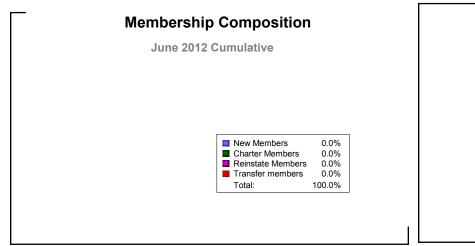
Disbanded Districts

As of June 2012 Cumulative

Year	New Clubs	Dropped Clubs	Gain/ Loss Clubs	New Members	Charter Members	Reinstate Members	Transfer Members	Total Member Added	Total Members Dropped	Gain/ Loss Members
2008-2009	0	-2	-2	16	0	0	0	16	-40	-24
2009-2010	3	0	3	12	108	0	0	120	-14	106
2010-2011	1	-5	-4	3	20	0	0	23	-151	-128
2011-2012	0	-4	-4	0	0	0	0	0	-68	-68
Average	1	-3	-2	8	32	0	0	40	-68	-29









MBR0065 Page 1 of 1 9/12/2013 11:19:52AM